# **CFS Index Global Share - Hedged**



# **Investment Option Profile - December 2024**

	3 month (%)	6 month (%)	1 year (%) pa	3 years (%) pa	5 years (%) pa	10 years (%) pa	Since inception	Inception date	Fund size
Investments	1.15	5.69	19.31	5.31	9.67	9.63	8.05	Feb 2006	\$200.69m
Distribution Return	0.55	0.58	1.73	4.74	3.65	5.28	5.13		
Growth Return	0.60	5.12	17.58	0.57	6.01	4.35	2.92		
Personal Super	1.14	5.36	17.35	4.98	8.90	8.85	7.30	Mar 2006	\$796.34m
Retirement	1.15	5.68	19.22	5.27	9.61	9.59	8.05	Mar 2006	\$770.12m
Benchmark <sup>^</sup>	1.24	5.92	19.72	5.58	9.95	9.98	8.58		

^ MSCI All Country World ex Australia Net Index Hedged AUD (100%)

Past performance is not an indicator of future performance for this option or any other option available from Colonial First State.

Returns are calculated on a cumulative year-on-year basis which are then annualised. For funds that have been in existence for less than one year, the since inception performance is actual performance since inception and not annualised. Calculations are based on exit price to exit price with distributions reinvested, after ongoing fees and expenses but excluding individual tax, member fees and entry fees (if applicable). Please refer to the PDS for full details of the applicable fees, costs, and benchmarks.

#### **Investment objective**

To closely track the MSCI All Country World Ex-Australia Equities Index, with the aim of generating returns (before taxes and fees and assuming income is reinvested) comparable to the world sharemarkets as measured by that benchmark (hedged) over rolling one-year periods.

#### **Investment strategy**

Detailed risk analysis is used to design a portfolio of shares which provides the greatest likelihood of matching the performance of the MSCI All Country World Ex-Australia Equities Index (100% hedged to AUD). This option aims to hedge currency risk.

#### Investment category

Global Share

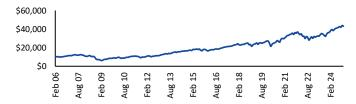
## Minimum suggested timeframe

At least 7 years

# Portfolio holdings disclosure

The money in your investment option is invested across a range of assets. To see a full list of holdings for this option, please visit cfs.com.au/PHD

## Performance chart (\$10,000 invested since inception)



CFS Index Global Share - Hedged returns are calculated using exit price to exit price with distributions reinvested, net of management and transaction costs.

#### Asset allocation

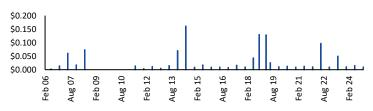


Global Shares Hedged 95.47% Cash 4.53%

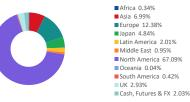
#### Investment ranges Asset class Cash

ASSEL Class	Nange	Deficilitatik
Cash	0% - 5%	0%
Global share	95% - 100%	100%





## **Regional allocation**



Disclaimer

Avanteos Investments Limited ABN 20 096 259 979, AFSL 245531 (AIL) is the trustee of the Colonial First State FirstChoice Superannuation Trust ABN 26 458 298 557 and issuer of FirstChoice range of super and pension products.

Colonial First State Investments Limited ABN 98 002 348 352, AFSL 232468 (CFSIL) is the responsible entity and issuer of products made available under FirstChoice Investments and FirstChoice Wholesale Investments.

The investment information in this option profile is historical, produced as at the date specified above. The information below (except performance and key data information) relates to the FirstChoice Investments option only. Information for other options in the FirstChoice product range will be different and is available at www.cfs.com.au or by calling us on 13 13 36. We may change asset allocation and securities within the option at any time. Past performance is not an indicator of future performance for this option or any other option available from AIL And CFSIL. This document may include general advice but does not take into account your individual objectives, financial situation, needs or tax circumstances. The Target Market Determinations (TMD) for our financial products can be found at www.cfs.com.au/tmd, which include a description of who a financial product might suit. You should read the relevant Product Disclosure Statement (PDS) and Fisancial Securites Guide (FSG) carefully, assess whether the information is appropriate for you, and consider talking to a financial adviser before making an investment decision. You can get the PDS and FSG at www.cfs.com.au or by calling us on 13 13 36.

# **CFS Index Global Share - Hedged**

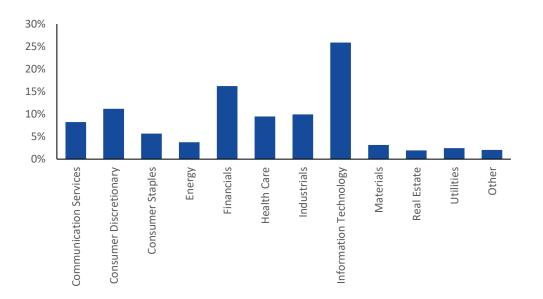


**Investment Option Profile - December 2024** 

# Top 10 holdings as at 30 November 2024

Apple Inc	4.53%
NVIDIA Corp	4.28%
Microsoft Corp	3.76%
Amazon.com Inc	2.45%
Meta Platforms Inc	1.58%
Alphabet Inc	1.25%
Tesla Inc	1.25%
Alphabet Inc	1.08%
Taiwan Semiconductor Manufacturing Co Ltd	0.95%
JPMorgan Chase & Co	0.91%

# **Sector Allocation**



#### Disclaimer

Avanteos Investments Limited ABN 20 096 259 979, AFSL 245531 (AIL) is the trustee of the Colonial First State FirstChoice Superannuation Trust ABN 26 458 298 557 and issuer of FirstChoice range of super and pension products.

Colonial First State Investments Limited ABN 98 002 348 352, AFSL 232468 (CFSIL) is the responsible entity and issuer of products made available under FirstChoice Investments and FirstChoice Wholesale Investments.

The investment information in this option profile is historical, produced as at the date specified above. The information below (except performance and key data information) relates to the FirstChoice Investments option only. Information for other options in the FirstChoice product range will be different and is available at www.cfs.com.au or by calling us on 13 13 36. We may change asset allocation and securities within the option at any time. Past performance is not an indicator of future performance for this option or any other option available from AIL And CFSIL. This document may include general advice but does not take into account your individual objectives, financial situation, needs or tax circumstances. The Target Market Determinations (TMD) for our financial products can be found at www.cfs.com.au/tnd, which include a description of who a financial product might suit. You should read the relevant Product Disclosure Statement (PDS) and Financial Services Guide (FSG) carefully, assess whether the information is appropriate for you, and consider talking to a financial adviser before making an investment